

FY 2011 ANNUAL REPORT OF SPONSORED PROGRAM ACTIVITY



GEORGIA INSTITUTE OF TECHNOLOGY FY11 ANNUAL REPORT OF SPONSORED PROGRAM ACTIVITY

TABLE OF CONTENTS

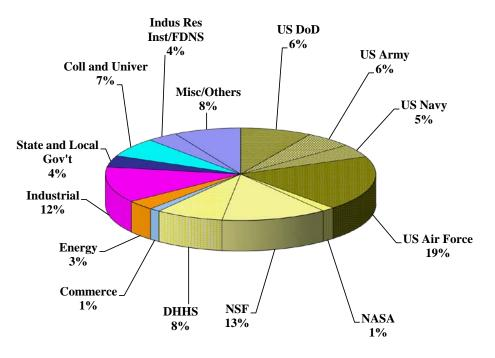
	Page
NEW SPONSORED PROGRAM AWARDS	
FY10 - FY11 New Sponsored Program Awards by Funding Source	1
Trend Analysis of New Sponsored Program Awards by Value	2
FY11 New Sponsored Program Awards by College/Unit	3
Trend Analysis of Submitted Proposals and New Sponsored Awards	4
SPONSORED PROGRAMS TOTAL COSTS	
Trend Analysis of Sponsored Programs Total Costs	5
Sponsored Programs Costs by Major Source	6
Sponsored Programs Costs by College/Unit	7
Sponsored Program Costs by Natural Classification	8
SPONSORED PROGRAMS DIRECT COSTS	
Trend Analysis of Sponsored Programs Direct Costs	9
Sponsored Programs Direct Costs by Major Source	10
Resident Instruction - FY11 Sponsored Direct Costs by College/Unit	11
College of Computing - FY11 Sponsored Direct Costs	12
College of Sciences - FY11 Sponsored Direct Costs	13
College of Engineering - FY11 Sponsored Direct Costs	14
Ivan Allen College - FY11 Sponsored Direct Costs	15
Trend Analysis of Graduate Student Tuition Remission Recoveries	16
Graduate Student Tuition Remission Recoveries - FY11	17
SPONSORED PROGRAMS FACILITIES & ADMINISTRATIVE COST RECOVERIES	
Trend Analysis of Sponsored Programs Facilities & Administrative Cost Recoveries	18
Sponsored Programs Facilities & Administrative Costs by Major Source	19
Resident Instruction - FY11 Facilities & Administrative Cost Recoveries by College/Unit	20
College of Computing - FY11 Facilities & Administrative Cost Recoveries	21
College of Sciences - FY11 Facilities & Administrative Cost Recoveries	22
College of Engineering - FY11 Facilities & Administrative Cost Recoveries	23
Ivan Allen College - FY11 Facilities & Administrative Cost Recoveries	24
Reporting Context - Expenditures for Sponsored Programs, Sponsored Research, and Total Research	25

NEW SPONSORED PROGRAM AWARDS FISCAL YEAR 2011

FY 2011 ANNUAL REPORT

New Awards by Sponsor

FY 2010 - 2011



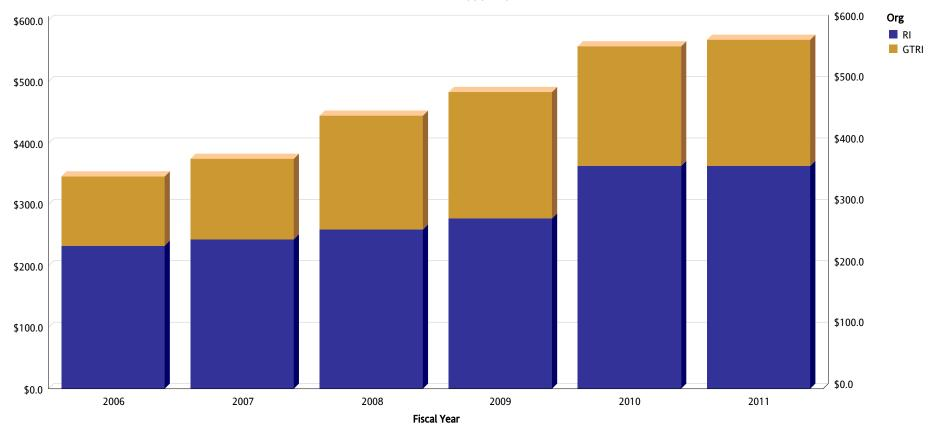
(Millions)	FY10 Total	FY11 Total	% Incr/Decr
US DoD	\$45.9	\$48.6	6%
US Army	\$42.3	\$32.5	-23%
US Navy	\$19.9	\$25.9	30%
US Air Force	\$93.7	\$109.3	17%
NASA	\$13.2	\$8.5	-35%
NSF	\$84.0	\$71.8	-14%
DHHS (NIH)	\$31.3	\$46.0	47%
Commerce	\$16.9	\$7.2	-57%
Energy	\$12.9	\$19.2	49%
Industrial	\$80.4	\$71.3	-11%
State and			
Local Gov't	\$15.0	\$23.0	54%
Colleges and			
Universities	\$33.9	\$38.4	13%
Indus Res			
Inst/Fdns	\$29.7	\$20.9	-30%
Misc/Others	\$38.7	\$45.8	18%
TOTAL	\$557.6	\$568.3	2%

¹⁾ Based on OSP New Funds Report (CA8080)

FY 2011 ANNUAL REPORT

Trend Analysis of New Awards by Value

FY 2006 - 2011



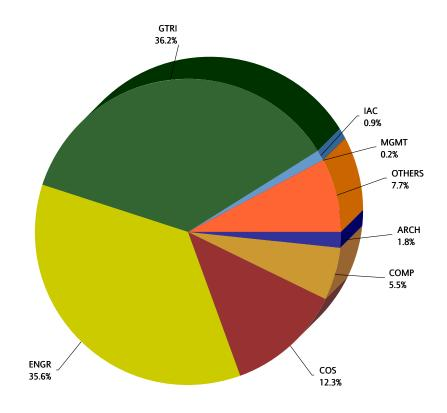
(Millions)	2006	2007	2008	2009	2010	2011
GTRI	\$112.7	\$131.2	\$185.5	\$205.9	\$194.8	\$205.5
RI	\$233.0	\$243.3	\$259.2	\$277.3	\$362.8	\$362.8
Total	\$345.7	\$374.5	\$444.7	\$483.3	\$557.6	\$568.3

¹⁾ Data per Cognos Contractual Package Metatables

FY 2011 ANNUAL REPORT

FY 11 New Awards by College/Unit

Total \$568.3 Million

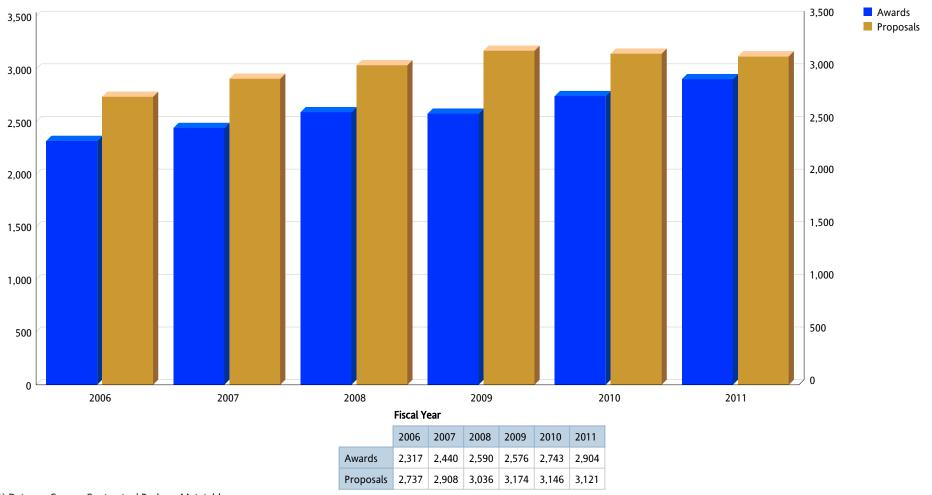


(Millions)	ARCH	СОМР	cos	ENGR	GTRI	IAC	MGMT	OTHERS	Total
	\$10.0	\$31.0	\$69.6	\$202.4	\$205.5	\$5.3	\$0.9	\$43.6	\$568.3

FY 2011 ANNUAL REPORT

Trend Analysis of New Awards and Proposals

FY 2006 - 2011



¹⁾ Data per Cognos Contractual Package Metatables

SPONSORED PROGRAMS TOTAL COSTS FISCAL YEAR 2011

Summary Definitions

The totals reported in this section include the following amounts:

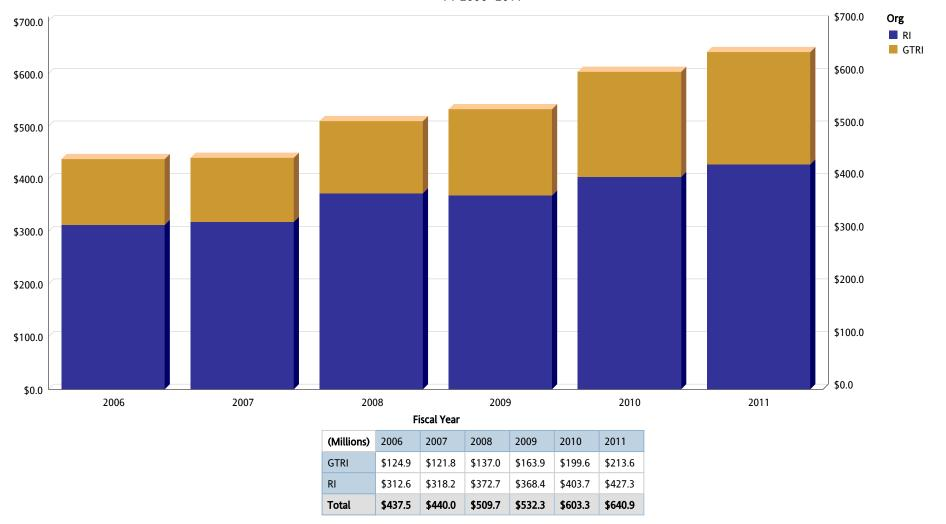
- 1. Direct expenditures for projects funded by the Georgia Tech Foundation and the Georgia Tech Research Corporation
- 2. Facilities & Administrative (indirect) cost recoveries for both the Institute and the Georgia Tech Research Corporation

Please note that expenditures funded by the Georgia Tech Athletic Association have been excluded from this report.

FY 2011 ANNUAL REPORT

Trend Analysis of Sponsored Programs Total Costs

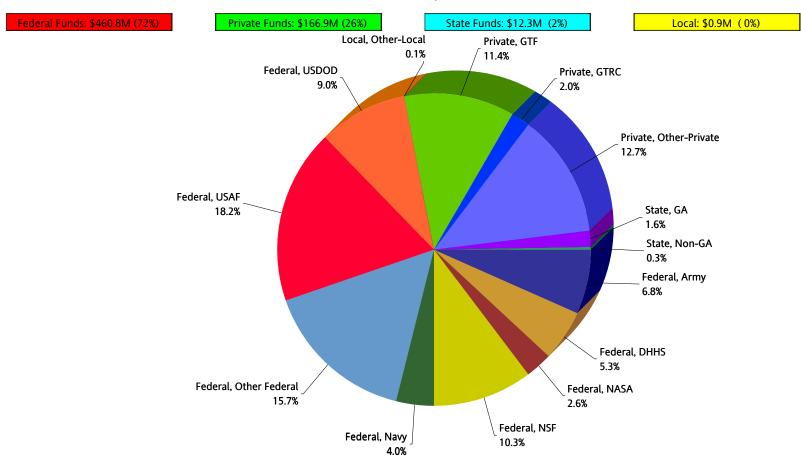
FY 2006 -2011



FY 2011 Annual Report

FY 2011 Sponsored Programs Total Costs by Major Source

TOTAL: \$640.9 Million

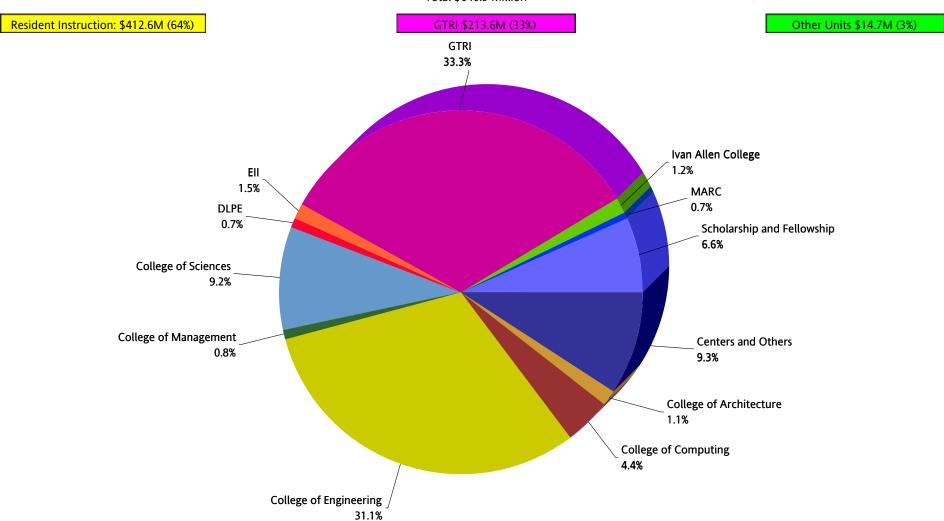


(Millions)	Army	DHHS	NASA	Navy	NSF	Other Federal	USAF	USDOD	Other-Local	GTF	GTRC	Other- Private	GA	Non-GA	Total
	\$43.4	\$33.9	\$16.5	\$25.5	\$66.3	\$100.8	\$116.4	\$57.9	\$0.9	\$73.0	\$12.7	\$81.3	\$10.5	\$1.8	\$640.9

FY 2011 ANNUAL REPORT

FY 11 Sponsored Programs Total Cost By College/Unit

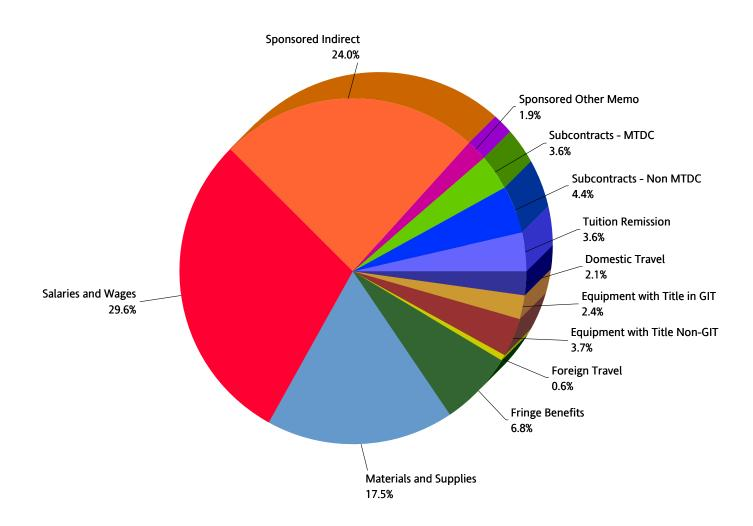
Total \$640.9 Million



FY 2011 ANNUAL REPORT

Sponsored Programs Total Costs by Category

Total \$640.9 Million



DIRECT COSTS FISCAL YEAR 2011

<u>Summary Definitions – Direct Costs</u>

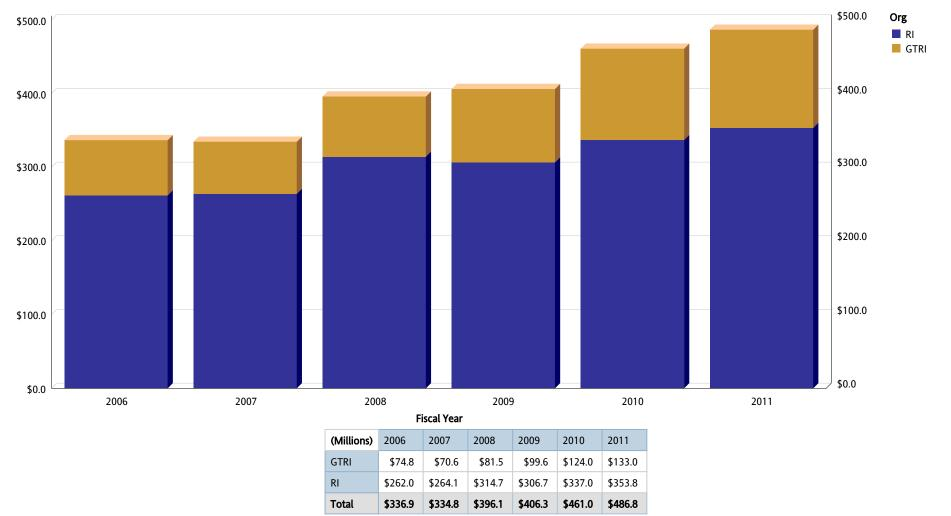
The totals reported in this section include direct expenditures for projects funded by the Georgia Tech Foundation and the Georgia Tech Research Corporation.

Please note that expenditures funded by the Georgia Tech Athletic Association have been excluded from this report.

FY 2011 ANNUAL REPORT

Trend Analysis of Sponsored Programs Direct Costs

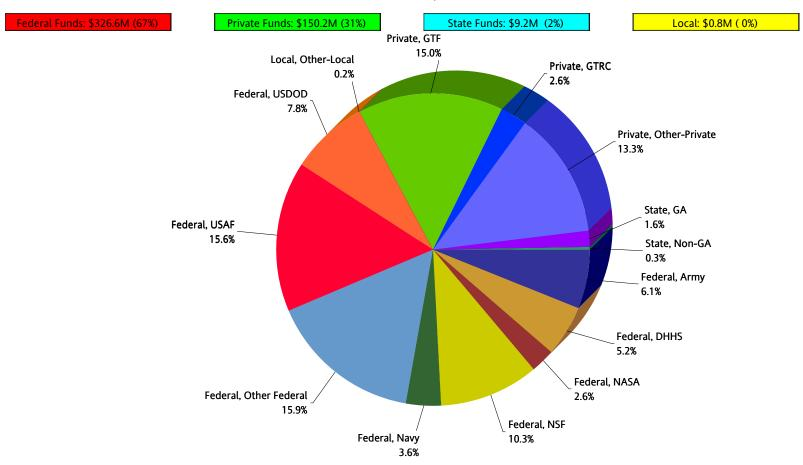




FY 2011 Annual Report

FY 11 Sponsored Programs Direct Costs by Major Source

TOTAL: \$486.8 Million

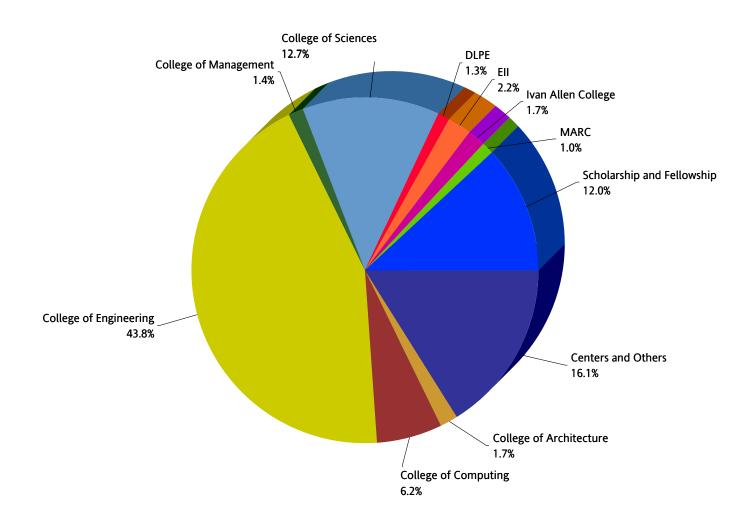


(Millions)	Army	DHHS	NASA	Navy	NSF	Other Federal	USAF	USDOD	Other-Local	GTF	GTRC	Other- Private	GA	Non-GA	Total
	\$29.8	\$25.2	\$12.5	\$17.6	\$49.9	\$77.6	\$75.9	\$38.2	\$0.8	\$73.0	\$12.7	\$64.5	\$7.7	\$1.4	\$486.8

FY 2011 ANNUAL REPORT

FY 11 Resident Instruction and Other Units Direct Costs

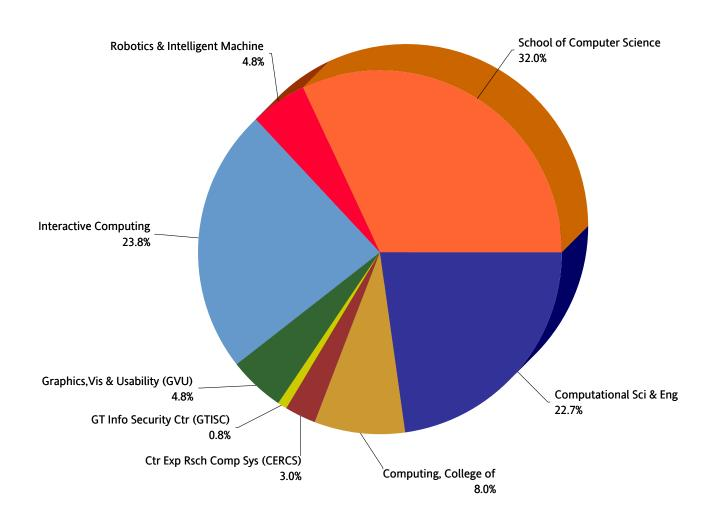
Total \$353,763,000



FY 2011 ANNUAL REPORT

FY 11 College of Computing Direct Costs

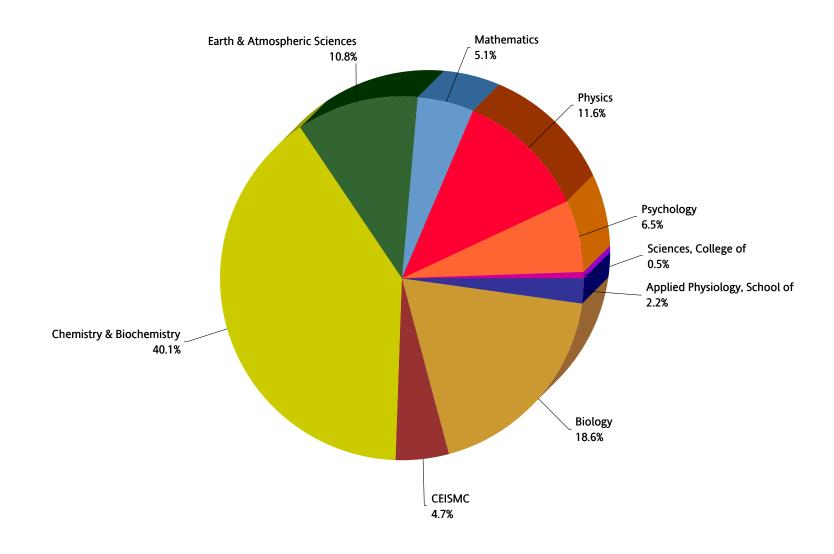
Total \$21,887,000



FY 2011 ANNUAL REPORT

FY 11 College of Sciences Direct Costs

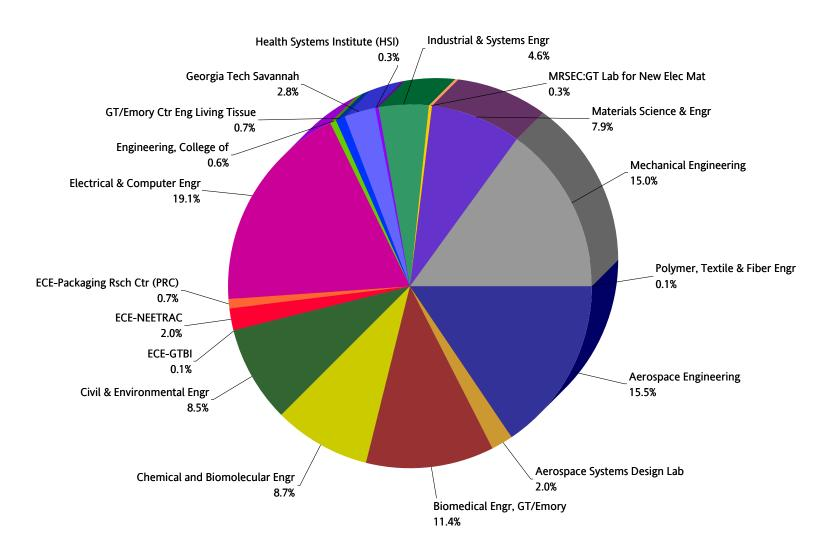
Total \$44,811,000



FY 2011 ANNUAL REPORT

FY 11 College of Engineering Direct Costs

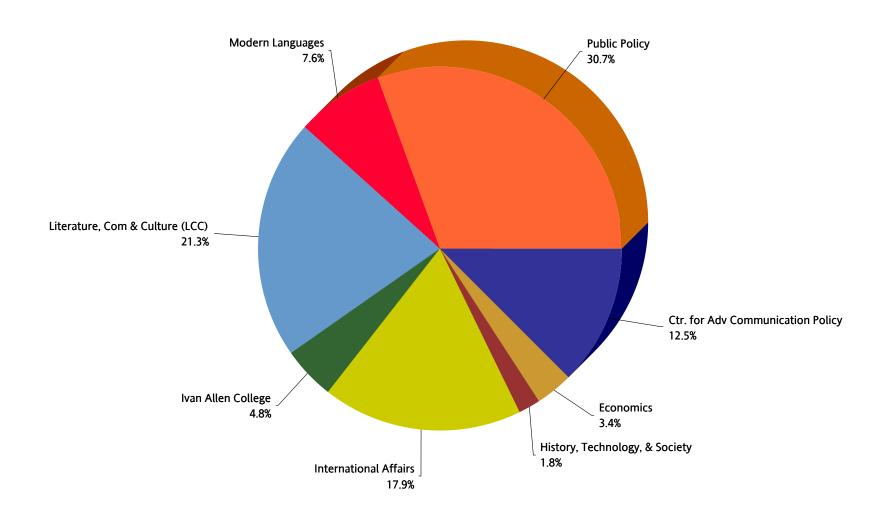
Total \$155,072,000



FY 2011 ANNUAL REPORT

FY 2011 Ivan Allen College Direct Costs

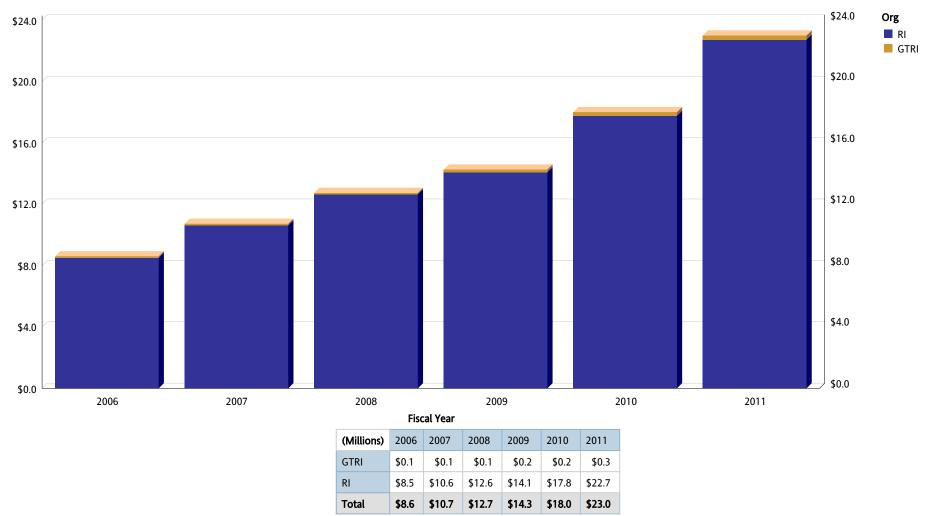
TOTAL \$6,171,000



FY 2011 ANNUAL REPORT

Trend Analysis of Graduate Student Tuition Remission Recoveries

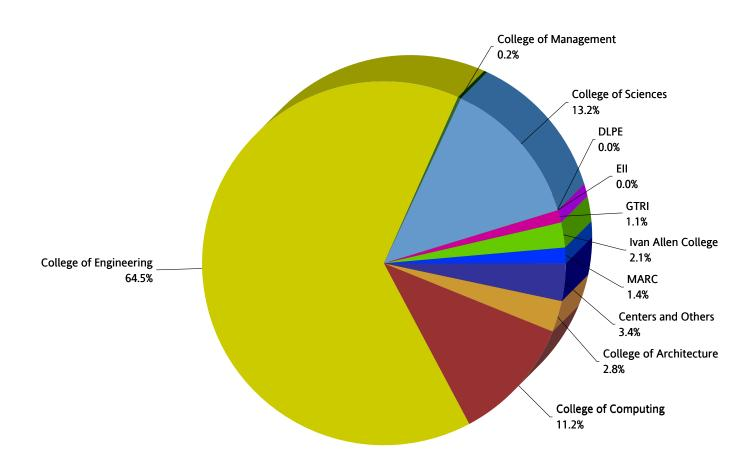




FY 2011 ANNUAL REPORT

FY11 Graduate Student Tuition Remission Recoveries

Total: \$22,988,000



FACILITIES AND ADMINISTRATIVE COST RECOVERIES FISCAL YEAR 2011

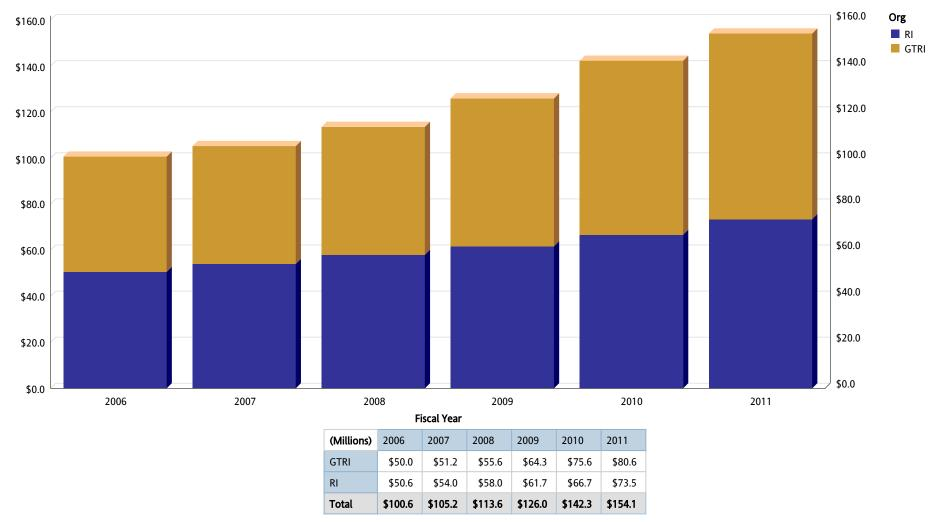
Summary Definitions

The totals reported in this section include Facilities & Administrative (indirect) cost recoveries for both the Institute and the Georgia Tech Research Corporation.

FY 2011 ANNUAL REPORT

Trend Analysis of Sponsored Programs Indirect Costs

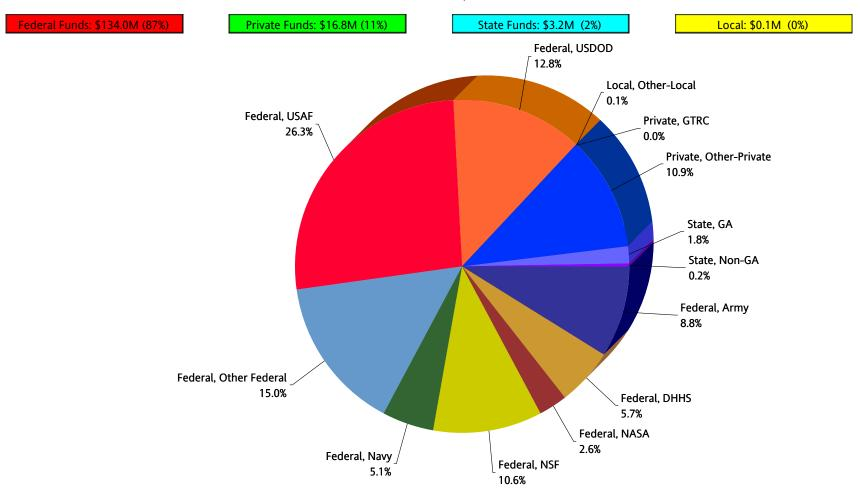




FY 2011 Annual Report

FY 11 Sponsored Programs Indirect Costs by Major Source

TOTAL: \$154.1 Million

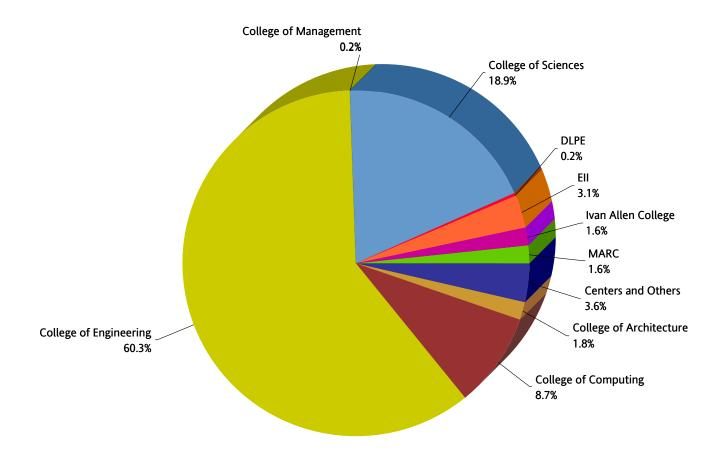


(Millions)	Army	DHHS	NASA	Navy	NSF	Other Federal	USAF	USDOD	Other-Local	GTRC	Other- Private	GA	Non-GA	Total
	\$13.6	\$8.7	\$4.0	\$7.9	\$16.4	\$23.2	\$40.5	\$19.7	\$0.1	\$0.0	\$16.8	\$2.8	\$0.4	\$154.1

FY 2011 ANNUAL REPORT

FY 11 Resident Instruction and Other Units Indirect Costs

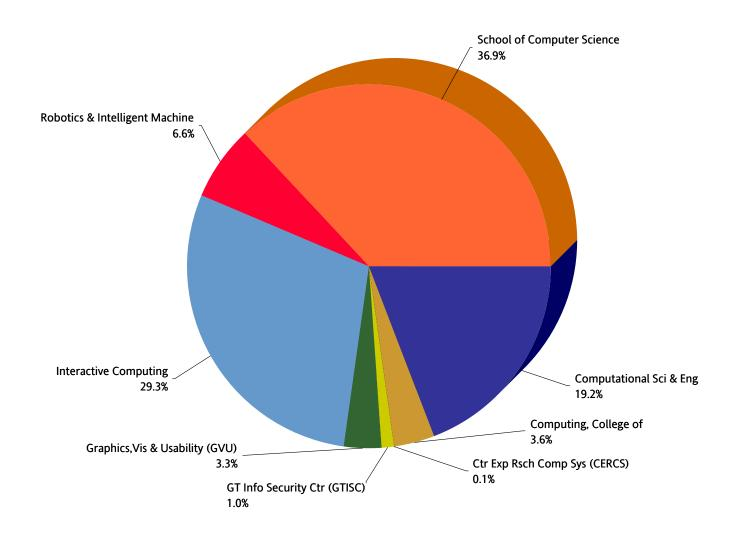
Total \$73,526,000



FY 2011 ANNUAL REPORT

FY 11 College of Computing Indirect Costs

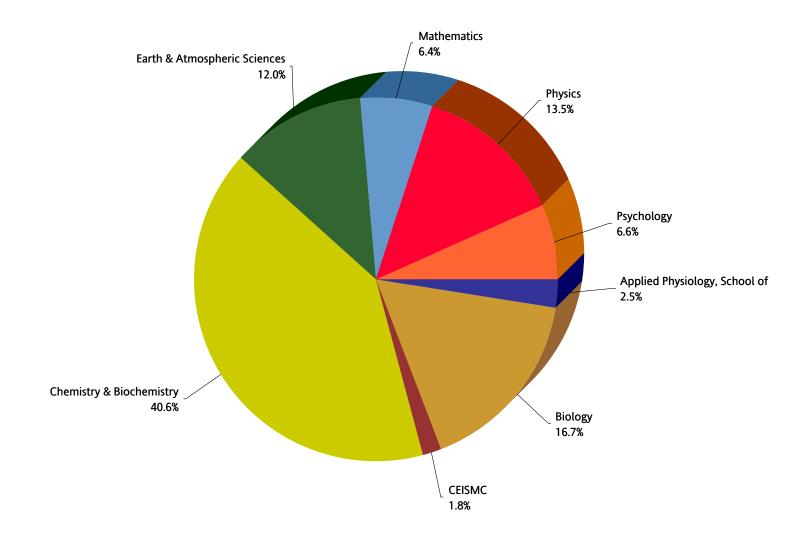
Total \$6,410,000



FY 2011 ANNUAL REPORT

FY 11 College of Sciences Indirect Costs

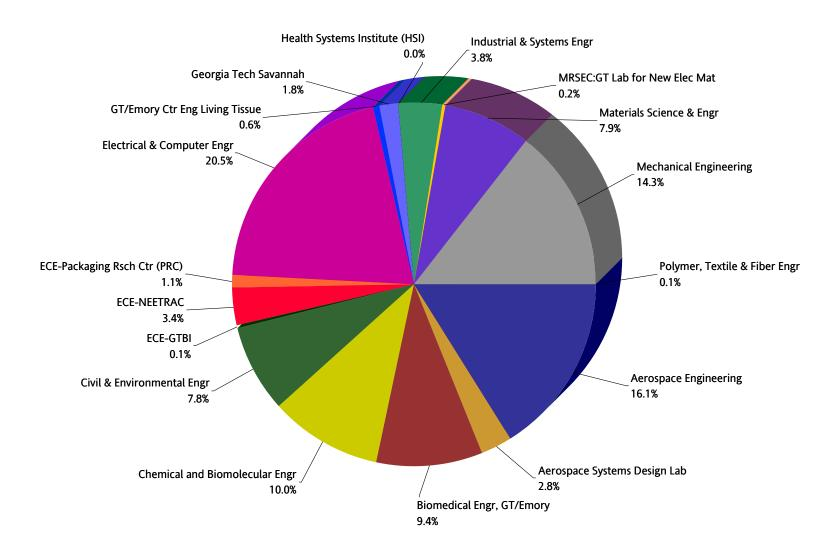
Total \$13,885,000



FY 2011 ANNUAL REPORT

FY 11 College of Engineering Indirect Costs

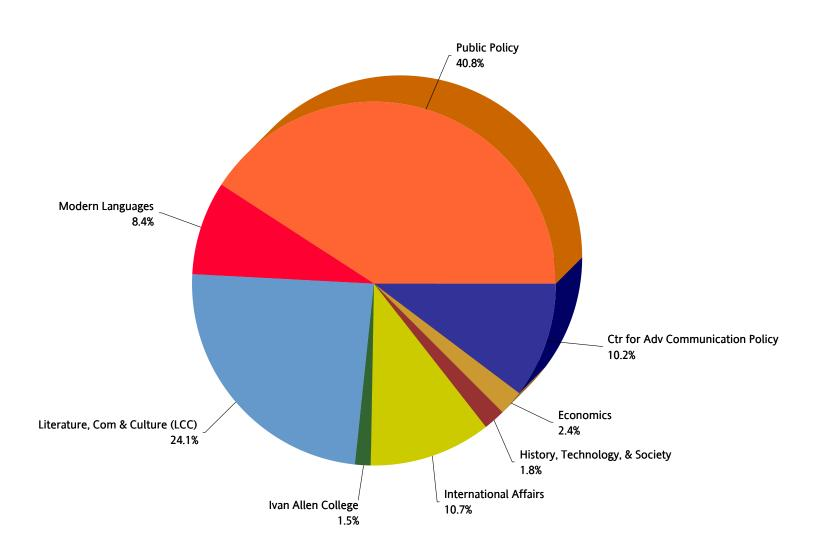
Total \$44,333,000



FY 2011 ANNUAL REPORT

FY 2011 Ivan Allen College F&A Costs

TOTAL \$1,205,000



Reporting Context FY 2011

Sponsored Program Expenditures

Research Expenditures

Research			Sponsor Funded	
	Direct	\$ 371,879,911	Direct	\$ 371,879,911
	Indirect *	152,090,364		
	Total	523,970,275	Institute Funded Research	
			Resident Instruction	
			Architecture	2,296,957
Other Spons	ored		Computing	5,403,280
	Direct	72,540,902	Engineering	54,119,319
	Indirect	2,024,159	Sciences	23,724,887
	Total *	74,565,061	Ivan Allen	1,671,118
			Management	397,263
	Total Sponsored	598,535,336	GA Electronic Design Center	523,378
			Other Centers**	18,324,863
Scholarships	& Fellowships	42,354,079	Total RI	 106,461,065
			GTRI	78,132,271
			DLPE	-
Total			EII	6,196,688
	Direct	486,774,892	Total Institute Sponsored	190,790,024
	Indirect Costs*	154,114,523	•	
	Total	\$ 640,889,415	Total Research	\$ 562,669,935

^{*} Includes GTRC/GTARC Indirect Collections of \$33,434,903 and Excludes GTAA Personal Services of \$15,076,445

^{**} Includes Georgia Research Alliance and Research Support.